



PHOTO FOR REFERENCE ONLY

MP-1500M-60

General Features

- Engine (MTU 18V2000G85), Radiator 40^oC max, belt driven fans, with safety guard
- 24V charge alternator
- Alternator (Stamford,Leroy Somer&Mecc Alte for option), single bearing alternator IP23, insulation class H/H
- Skid and vibration isolators
- Dry type air filter, fuel filter, oil filter
- Main line circuit breaker
- Standard control panel
- Four 12V batteries, rack and cable
- Ripple flex exhaust pipe, exhaust siphon, flange, industrial muffler

Technical Data

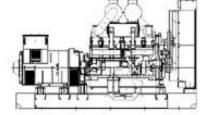
Output Frequency	60 Hz
Rated Speed	1800RPM
Prime Power	1362KVA/1090KW
Standby Power	1500KVA/1200KW
Rated Voltage	440/254V
Phase	3
Power Factor	0.8
Fuel Consumption 100% Load	203g/Kwh
Fuel Consumption 75% Load	209g/Kwh
Fuel Consumption 50% Load	213g/Kwh
Operation Altitude	≪1000m
Ambient Temperature	≪40 °C

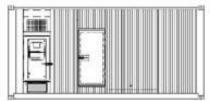


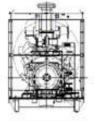


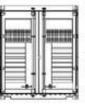
Dimension and Weight

Genset Type	Open Frame	Soundproof
		Containerized
Length(L) (mm)	4700	ISO 20ft HQ
Width(W) (mm)	1900	ISO 20ft HQ
Height(H) (mm)	2465	ISO 20ft HQ
Gross Weight (kg)	9000	13000













MP-1500M-60

Engine Specification

Manufacturer / Model: MTU 18V2000G85 Air Intake System: Turbo, Air/Air Cooling Fuel System: **Electronic Fuel Injection System** Cylinder Arrangement: 18 in V 35.82L Displacement: Bore and Stroke: 130*150 (mm) Compression Ratio: 16:1 Rated RPM: 1800rpm Max. Standby Power at Rated RPM: 1310KW without fan Governor Type: ADEC 240m³/min **Exhaust Gas Flow: Exhaust Temperature: 510**℃ Max Back Pressure: 8.5kPa Max Intake Restriction: 5kPa $102m^{3}/min$ **Burning Capacity:** 1716m³/min Intake Flow: Total Oil Capacity: 130L Oil Consumption: 0.5% Fuel Consumption 222L Total Coolant Capacity: Max Water Temperature: **102**℃

Alternator Specification

Manufacturer / Model:	STAMFORD S6L1D-G4
Number of Phase:	3
Connecting Type:	3 Phase and 4 Wires, "Y" type connecting
Number of Bearing:	1
Protection Grade:	IP23
Exciter Type:	Brushless, self-exciting
Insulation Class, Temperature Rise:	H/H
Telephone Interference Factor (TIF):	< 50
THF:	<2%
Voltage Regulation, Steady State:	≪±1%
Alternator Capacity:	1431KVA
Alternator Efficiencies:	94.9%
Air Cooling Flow:	2.34m ³ /s





MP-1500M-60

Control System

Standard Deepsea DSE7320 Auto Mains Failure Control Panel

- Auto Mains (Utility) Failure Control Module suitable for a wide variety of single genset applications.
- Displays warnings, shutdown and engine status info on the back-lit LCD screen, illuminated LEDs, remote PC. Monitors the mains (utility) supply. Includes USB, RS232 and RS485 ports for system expansion.
- Compatible with electronic and non-electronic engines and offer flexible inputs, outputs and engine protections to meet extensive industry requirements.
- Includes enhanced event and performance monitoring, remote communications to reduce engine wear. It can either be programmed using the front panel or by using DSE PC software.

Optional Deepsea DSE8610 Auto Paralleling Control Panel

- Synchronizing Auto Start Control Module for multi-genset load share system, designed to synchronize up to 32 gensets including electronic and non-electronic engines.
- Monitors the genset and indicates operational status and fault conditions, automatically starting or stopping the engine on load demand or fault condition.
- System alarms are annunciated on the LCD screen, illuminated LED and audible sounder.
- Records 250 events log for maintenance. Extensive monitoring, metering and protection features are included as well as comprehensive communication and system expansion options.
- Using DSE PC Software allows alteration of the operational sequences, timers, alarms with all communication ports active.









mtu

MP-1500M-60

Options

Engine

- Water Jacket Preheater
- Water Separator
- Oil Pump
- Oil Preheater
- Battery Charger

Alternator

- Anti Condensation Heater
- Permanent Magnet Generator
- Winding Temp Sensor

Fuel System

- Daily Fuel Tank
- External Fuel Tank
- Auto Fuel Filling System
- Fuel Level Sensor

Enclosure

- Rainproof Type
- Soundproof Rental Type
- Mobile Type

Control System

- Auto Remote Control Panel
- AMF Function Control Panel
- Auto Paralleling Control Panel
- Auto Transfer Switch (ATS)
- ABB breaker

Available Voltages

- 440/254V
- 415/240V
- 380/220V

Reference Standards

Generator Set: ISO 8528, CE Engine: ISO 3046, BS 5514, DIN 6271 Alternator: BS EN 60034, IEC34, BS5000, NEMA MG1-32, VDE 0530, CSA C22.2-100, AS1359

Warranty

Mega Power provides a full line of brand new and high quality products. Each and every unit is strictly factory tested.

Warranty is according to our standard conditions: A. 15 months, counted on the day Mega sold to the first buyer; B. One year after installation; C. 1000 running hours (accumulated); subject to the earlier one. Service and spare parts are available from Mega Power or distributors in your location.